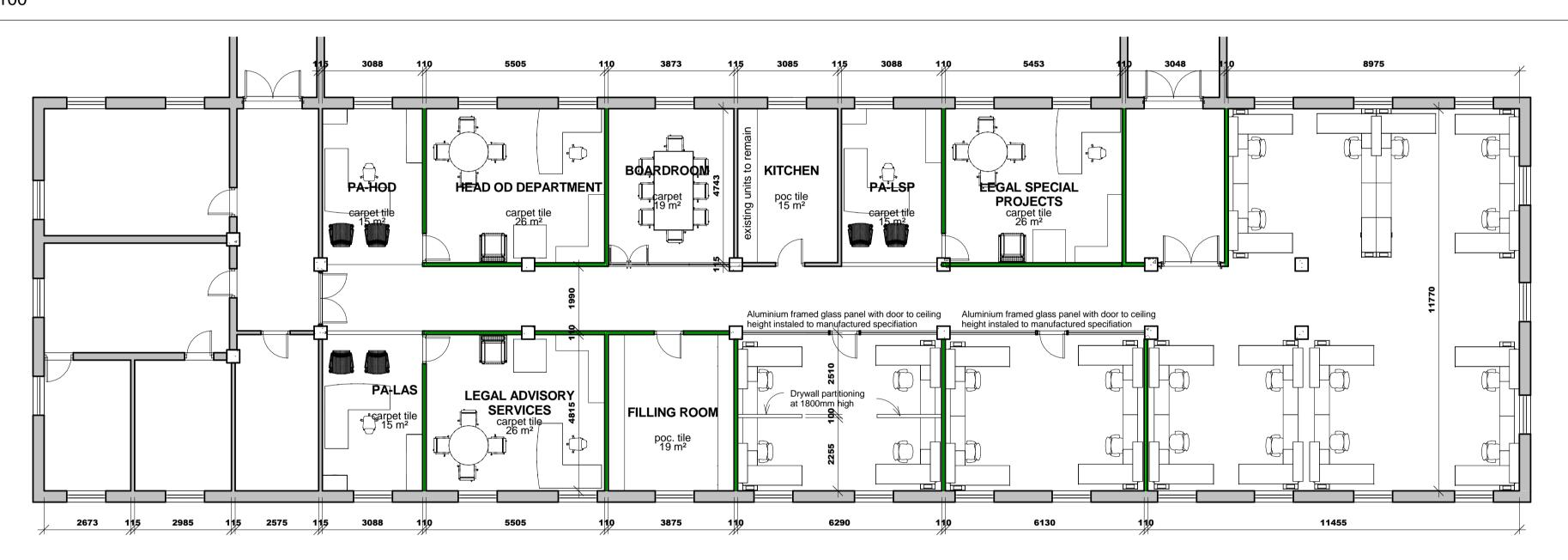


FLOOR PLAN EXISTING 1:100



PROPOSED FLOOR PLAN 1:100

KEY TO SYMBOLS:			FLOC	R FINISHES:	WALL	FINISHES:		GENERAL	NOTES:		GEN
EXISTING BRICK WALLS EXISTING DRY WALL UP TO CEILING HEIGHT OF 3368mm NEW DRY WALL UP TO CEILING HEIGHT OF 2600mm ZZZZZ EXISTING WALLS TO BE DEMOLISHED IN NEW SEMI-SOLID MASONITE DOOR 2600mm IN ALUMINIUM FRAME		TELEPHONE BOARD DOUBLE PLUG POINT 16AMP @ 250mm DISTRIBUTION BOARD TELEPHONE POINT NETWORK DATA POINT NEW 3 CHANNEL P/SKIRTING INSTALLED AT FLOOR LEVEL BIOMETRIC READER POP-UP IN DEST CONSIST OF: 2X NORMAL(WHITE) PLUGS 1XDATA POINT 1X 2-PIN EURO PLUG		NEW FULL CARPET SERENGETI, COLOUR • BLACK WITH BITUMEN BACK NEW CARPET TILES NEXUS BELGOTEX NEXBAC BIBERPOINT 920 WITH BITUMEN BACK, COLOUR; MALI BORDER 500mm WIDE NEW CARPET TILES NEXUS BELGOTEX NEXBAC BIBERPOINT 920 WITH BITUMEN BACK, COLOUR; MINK NEW PORCELAIN FLOOR TILES SIZE 500 X 500mm COLOUR; BEIGE		MAHOGANY, I 850mm AFFL PLASCON CA ABOVE RAIL Y4-B2-3 BELOW RAIL PLASCON CAS IVORY WHITE 25mm PERFO ALUMINIUM V	SHMERE INTERIOR IVORY WHITE CITY FOG GR-NO1 SHMERE INTERIOR Y4-B2-3 RATED NATURAL ENETIAN BLIND	THESE PL/ READ IN C	AKE NOTE T ANS MUST B ONJUNCTIO GPAA TEND T	BE N	CONTRA TO CHE SITE BE CUTTIN WRITTE OVER S GPAA IS TO THIS OF WOF THIS DF AND MA WHATS FROM G ALL WO REGULA MUNICIP
D:\WORK\2015\GPAA\Block F-Legal\Block F First Floor Legal-Propose NOTES:	ed.rvt			REVISIONS Description: No.:	Date: CHE	WN BY: LS ICKED BY: DM WING DATE: 15/12/10	BLO	PROJECT ICE LAYOUT FOR GPAA CK F: LEGAL SERVICES	SCALE: As indicated	WORK STAGE 4	

scale: As indicated		PROJECT PROPOSED NEW OFFICE LAYOUT FOR GPAA	DRAWN BY: MLS	REVISIONS			
ý	ġ	BLOCK F: LEGAL SERVICES	CHECKED BY:	Date:	No.:	ption:	Description:
GPAA	COLECT		RDM				
<u>لا</u>	Ľ.	SITE:	DRAWING DATE:				
ġ	Ŋ.	GPAA BLOCK F: FIRST FLOOR	2015/12/10				
100	MING	224440	PLOT DATE:				
	DR/	BLOCK F LEGAL	2015/12/30 11:15:54 PM				

ENERAL NOTES:

TRACTORS AND SUB-CONTRACTORS ARE HECK ALL DIMENSIONS AND LEVELS ON BEFORE COMMENCING WITH WORK OR TING OF MATERIALS

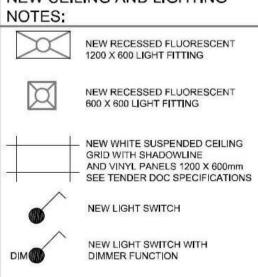
TTEN DIMENSIONS TAKE PREFERENCE R SCALED DIMENSIONS

A IS TO BE NOTIFIED OF ANY VARIATIONS HIS PLAN PRIOR TO COMMENCEMENT VORK

DRAWING IS THE COPYRIGHT OF GPAA MAY NOT BE USED FOR ANY PURPOSE ATSOEVER WITHOUT WRITTEN APPROVAL IM GPAA

WORK TO COMPLY WITH THE BUILDING SULATIONS SANS 10400 AND APPROVED ICIPAL BYLAWS

NEW CEILING AND LIGHTING



NEW DOWN LIGHTER Ø

RADIANT AJ20 IN SATIN CHROME

FINISH WITH LED LAMP NEW SUSPENDED CEILING HEIGHT = 2600mm

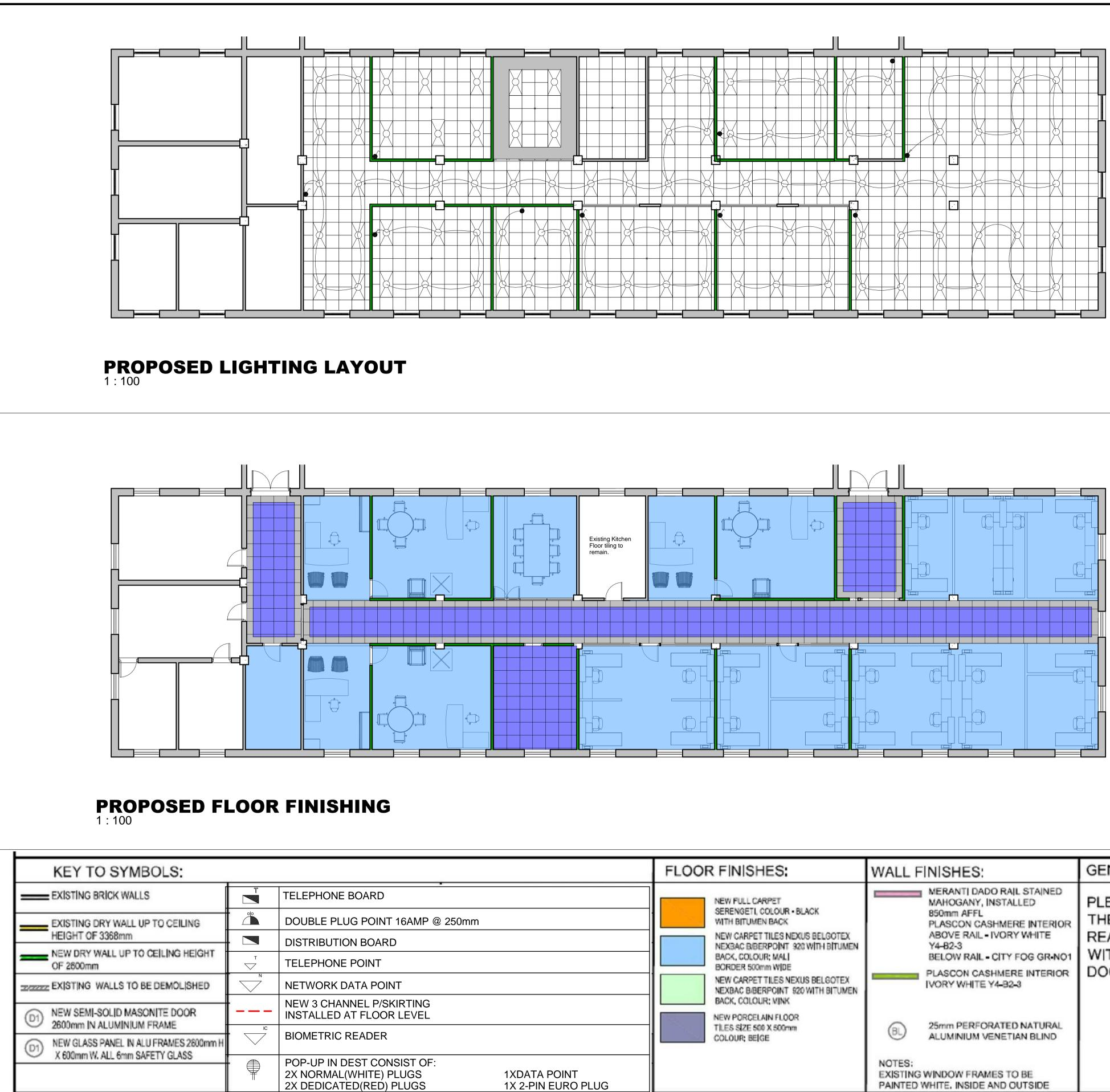


the gpaa

Department: Government Pensions Administration Agency REPUBLIC OF SOUTH AFRICA



MMMIHA BUILDING AND PROJECTS 1 cc ARCHITECTURAL-CONSTRUCTION-PROJECT MANAGEMEN Reg: 2011/017173/23



D:\WORK\2015\GPAA\Block F-Legal\Block F First Floor Legal-Proposed.rvt

NOTES:

RESERV VESTED IN N TERMS OF (ACT 98 OF

S [S

·	 		 	

FLOOR FINISHES:	WALL FINISHES:	GENERAL NOTES:	GEN
NEW FULL CARPET SERENGETI, COLOUR • BLACK WITH BITUMEN BACK NEW CARPET TILES NEXUS BELGOTEX NEXBAC BIBERPOINT 320 WITH BITUMEN BACK, COLOUR; MALI BORDER 500mm WIDE NEW CARPET TILES NEXUS BELGOTEX NEXBAC BIBERPOINT 920 WITH BITUMEN BACK, COLOUR; MINK NEW PORCELAIN FLOOR TILES SIZE 500 X 500mm COLOUR; BEIGE	MERANTI DADO RAIL STAINED MAHOGANY, INSTALLED 850mm AFFL PLASCON CASHMERE INTERIOR ABOVE RAIL - IVORY WHITE Y4-82-3 BELOW RAIL - CITY FOG GR-NO1 PLASCON CASHMERE INTERIOR IVORY WHITE Y4-82-3 B 25mm PERFORATED NATURAL ALUMINIUM VENETIAN BLIND NOTES: EXISTING WINDOW FRAMES TO BE PAINTED WHITE, INSIDE AND OUTSIDE	PLEASE TAKE NOTE THAT THESE PLANS MUST BE READ IN CONJUNCTION WITH THE GPAA TENDER DOCUMENT	CONTE TO CH SITE B CUTTI WRITT OVER GPAA TO TH OF WO THIS D AND M WHATS FROM ALL W REGUL MUNIC

REVISIONS	DRAWN BY: MLS	PROJECT PROPOSED NEW OFFICE LAYOUT FOR GPAA	SCALE: As indicated
Description: No.: Date:	CHECKED BY: RDM DRAWING DATE:	BLOCK F: LEGAL SERVICES	GPAA WORK STAGE
	2015/12/10	GPAA BLOCK F: FIRST FLOOR	
	2015/12/30 11:15:56 PM	BLOCK F LEGAL	

ENERAL NOTES:

TRACTORS AND SUB-CONTRACTORS ARE CHECK ALL DIMENSIONS AND LEVELS ON BEFORE COMMENCING WITH WORK OR ITING OF MATERIALS

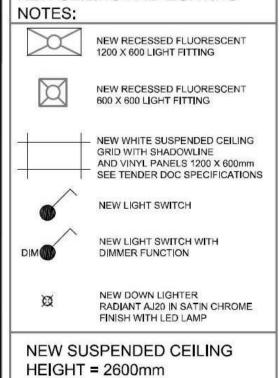
TTEN DIMENSIONS TAKE PREFERENCE ER SCALED DIMENSIONS

AA IS TO BE NOTIFIED OF ANY VARIATIONS THIS PLAN PRIOR TO COMMENCEMENT WORK

DRAWING IS THE COPYRIGHT OF GPAA MAY NOT BE USED FOR ANY PURPOSE ATSOEVER WITHOUT WRITTEN APPROVAL OM GPAA

WORK TO COMPLY WITH THE BUILDING ULATIONS SANS 10400 AND APPROVED NICIPAL BYLAWS

NEW CEILING AND LIGHTING



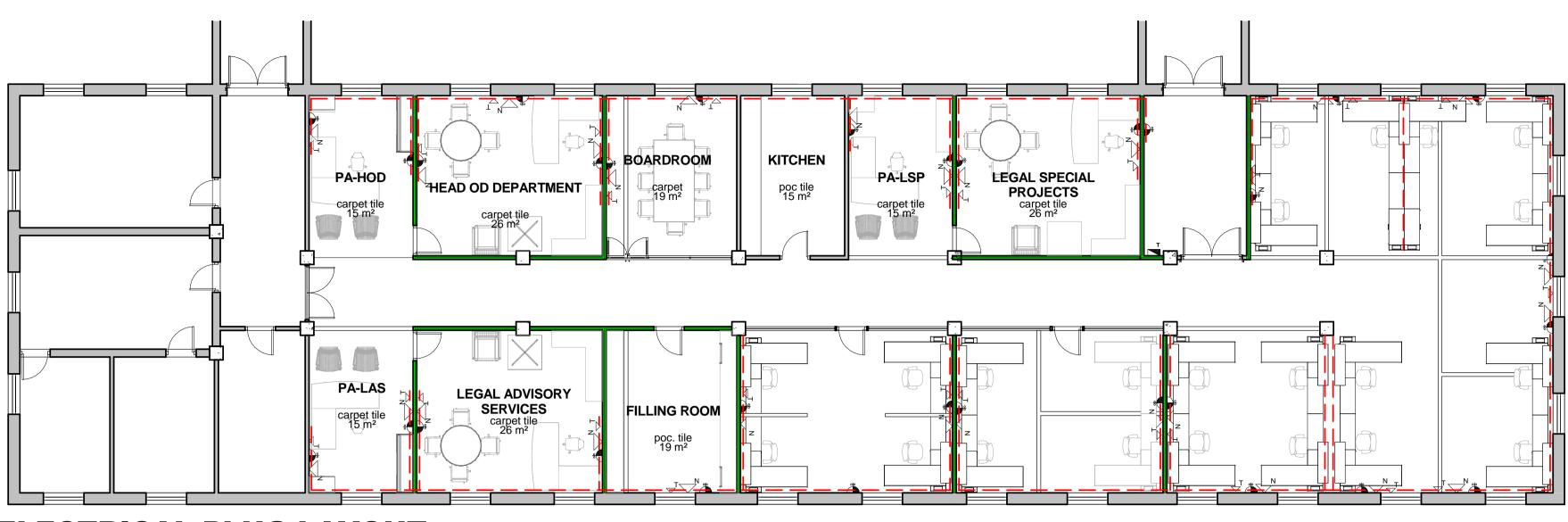


the gpaa

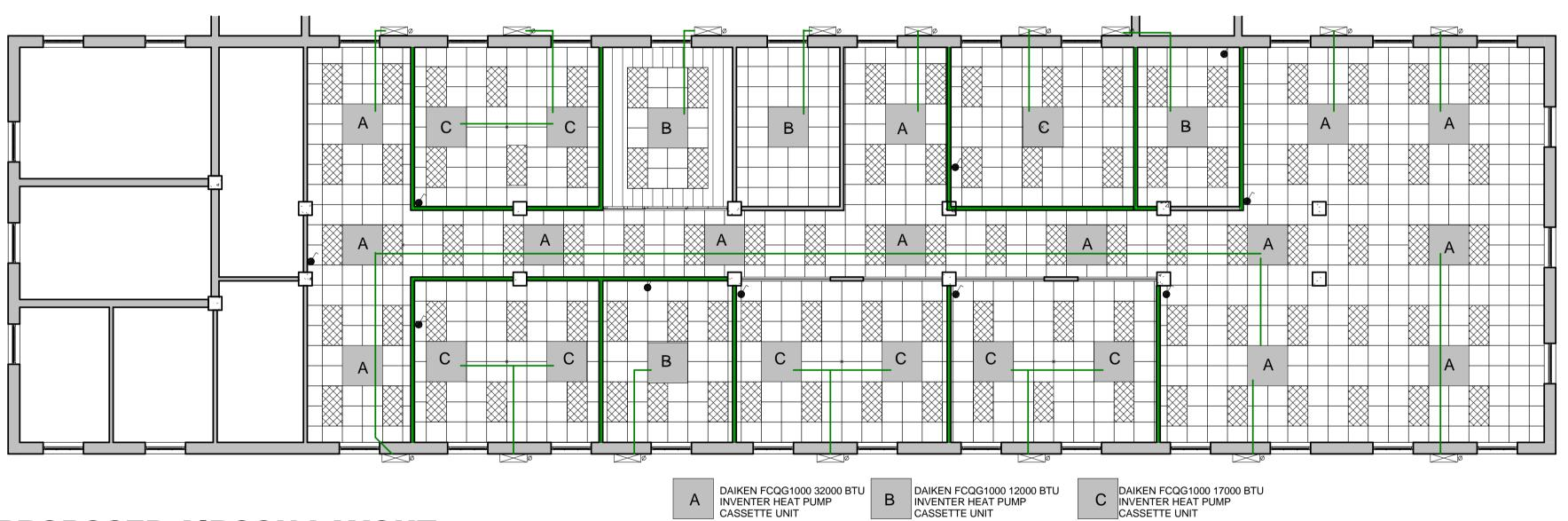
Department: Government Pensions Administration Agency REPUBLIC OF SOUTH AFRICA



MMMIHA BUILDING AND PROJECTS 1 cc ARCHITECTURAL-CONSTRUCTION-PROJECT MANAGEME Reg: 2011/017173/23

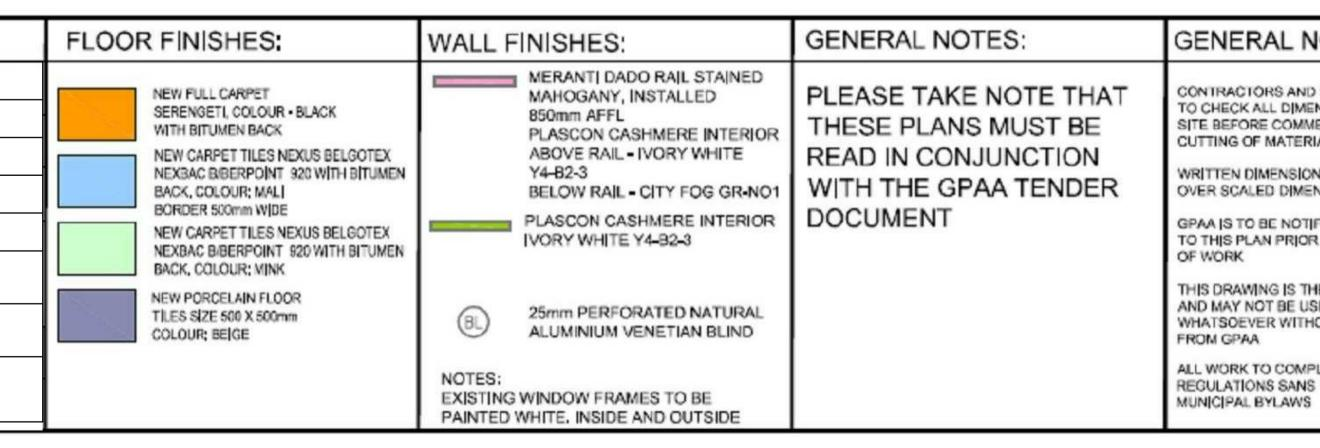


ELECTRICAL PLUG LAYOUT 1:100



PROPOSED AIRCON LAYOUT 1:100

EXISTING BRICK WALLS		TELEPHONE BOARD	
EXISTING DRY WALL UP TO CEILING		DOUBLE PLUG POINT 16AMP @ 250mm	
HEIGHT OF 3368mm		DISTRIBUTION BOARD	
NEW DRY WALL UP TO CEILING HEIGHT OF 2600mm	T V	TELEPHONE POINT	
EXISTING WALLS TO BE DEMOLISHED		NETWORK DATA POINT	
D1 NEW SEMI-SOLID MASONITE DOOR		NEW 3 CHANNEL P/SKIRTING INSTALLED AT FLOOR LEVEL	
2600mm IN ALUMINIUM FRAME		BIOMETRIC READER	
(D1) NEW GLASS PANEL IN ALD FRAMES 2000mm H X 600mm W. ALL 6mm SAFETY GLASS	P	POP-UP IN DEST CONSIST OF: 2X NORMAL(WHITE) PLUGS 2X DEDICATED(RED) PLUGS	1XDATA POINT 1X 2-PIN EURO PLUG
DRK\2015\GPAA\Block F-Legal\Block F First Floor Legal-Propose	ed.rvt		
NOTES:			



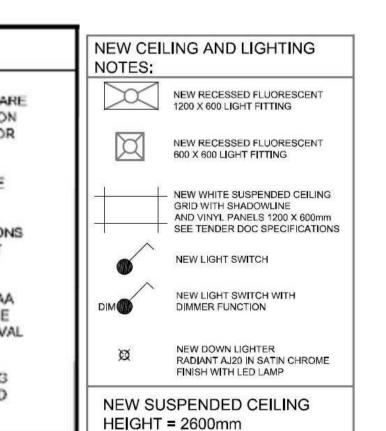
REVISIONS	DRAWN BY: MLS	CT SCALE: As indicated		
Description: No.: Date:	CHECKED BY: RDM	BLOCK F: LEGAL SERVICES		
	DRAWING DATE: 2015/12/10	SITE: GPAA BLOCK F: FIRST FLOOR		
	PLOT DATE: 2015/12/30 11:15:58 PM	BLOCK F LEGAL	300	



- sotter +

Department: Government Pensions Administration Agency **REPUBLIC OF SOUTH AFRICA**





GENERAL NOTES:

Note:

While the electrical reticulation is indicated on the electrical

drawings, the detail design (including the selection of cable

thicknesses, materials and components) will be done by a

before practical completion can be certified.

competent and suitably qualified electrical contractor on a design and supply and install basis. The contractor indemnifies the

architect against claims which may arise out of the design of the electrical installation. A certificate of compliance must be issued

CONTRACTORS AND SUB-CONTRACTORS ARE

TO CHECK ALL DIMENSIONS AND LEVELS ON SITE BEFORE COMMENCING WITH WORK OR

CUTTING OF MATERIALS

WRITTEN DIMENSIONS TAKE PREFERENCE

OVER SCALED DIMENSIONS GPAA IS TO BE NOTIFIED OF ANY VARIATIONS

TO THIS PLAN PRIOR TO COMMENCEMENT

OF WORK THIS DRAWING IS THE COPYRIGHT OF GPAA AND MAY NOT BE USED FOR ANY PURPOSE

WHATSOEVER WITHOUT WRITTEN APPROVAL FROM GPAA ALL WORK TO COMPLY WITH THE BUILDING

REGULATIONS SANS 10400 AND APPROVED

В NOTES:

A UNIT 12,000 BTU INVERTER HEAT PUMP CASSETTE UNIT

18,000 BTU INVERTER HEAT PUMP CASSETTE

- CONDENSORS TO BE MOUNTED ON CANTILEVER

BRACKETS ON GROUND LEVEL ON EXTERIOR WALL

- ALL PIPING IN CEILING VOIDS TO BE RUN NEATLY IN

- ALL UNITS WITH CONDENSATE REMOVAL PUMPS

- DRAIN PIPING TO BE SUPPORTED AT REGULAR
- CABLE TRAYS

INTERVALS TO AVOID SAGGING

THERMOSTAT INSIDE OFFICE

- DAIKIN UNITS TO BE USED

- UNITS TO BE R410A REFRIGERANT

AC SPECIFICATIONS;

- OPEN PLAN UNITS MUST HAVE GROUP CONTROL WITH 1

- ELECTRICAL POINT TO EACH OUTDOOR UNIT BY ELECTRICIAN